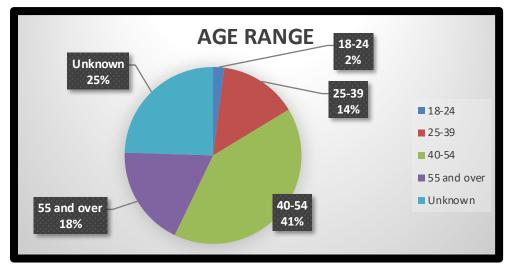
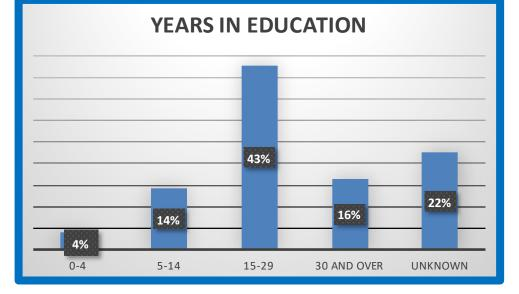
## **MEMBERSHIP ANALYSIS REPORT FOR LAKE AREA**

Current Membership

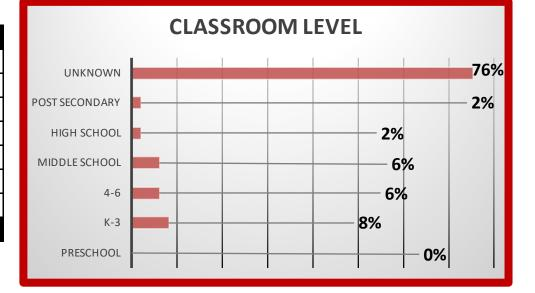
49

AGE RANGE			
18-24	1	2%	
25-39	7	14%	
40-54	20	41%	
55 and over	9	18%	
Unknown	12	24%	
	49	100%	





YEARS IN EDUCATION			
0-4	2	4%	
5-14	7	14%	
15-29	21	43%	
30 and over	8	16%	
Unknown	11	22%	
	49	100%	



CLASSROOM LEVEL			
Preschool	0	0%	
K-3	4	8%	
4-6	3	6%	
Middle School	3	6%	
High School	1	2%	
Post Secondary	1	2%	
Unknown	37	76%	
	49	100%	

## **MEMBERSHIP ANALYSIS REPORT FOR LAKE AREA**

ADMINISTRATOR OR OTHER		
Curr/Reading	7	15%
Principal	1	2%
Superintendent	0	0%
Librarian	2	4%
Spec Ed	12	26%
Gift/Talent	1	2%
Title I/Remedial	5	11%
Read Specialist	12	26%
Retired	0	0%
Other	6	13%
	46	100%

PROFESSIONAL AREAS OF INTEREST		
Administration	7	14%
Adult Literacy	1	2%
Affective Reading	9	18%
Assessment	13	27%
Children's Lit	25	51%
Comprehension	24	49%
Content Area	14	29%
Family Literacy	16	33%
Holistic Reading	5	10%
Multilingual	13	27%
Newspaper in Ed	2	4%
Parents & Read	7	14%
Read for Gifted	10	20%
Research	11	22%
Study Skills	6	12%
Teacher Ed	13	27%
Technology	9	18%
Title I	0	0%
Young Adult Lit	13	27%
YA Writing	7	14%

