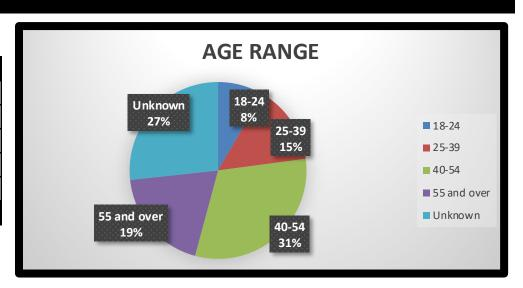
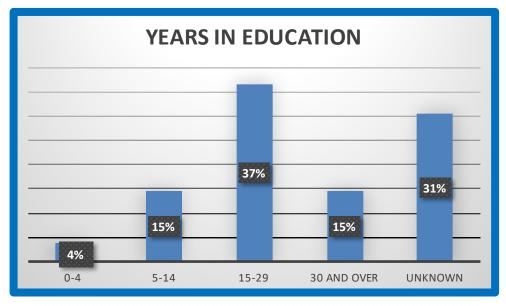
## **MEMBERSHIP ANALYSIS REPORT FOR FOX VALLEY**

## Current Membership 131

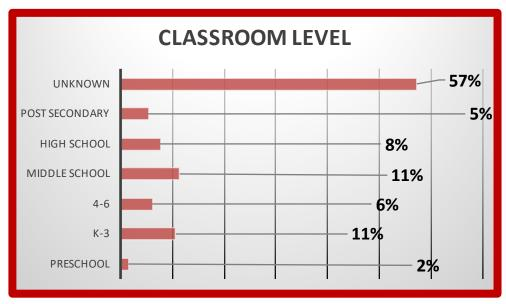
AGE RANGE			
18-24	11	8%	
25-39	19	15%	
40-54	41	31%	
55 and over	25	19%	
Unknown	35	27%	
	131	100%	



YEARS IN EDUCATION			
0-4	5	4%	
5-14	19	15%	
15-29	48	37%	
30 and over	19	15%	
Unknown	40	31%	
	131	100%	



CLASSROOM LEVEL		
Preschool	2	2%
K-3	14	11%
4-6	8	6%
Middle School	15	11%
High School	10	8%
Post Secondary	7	5%
Unknown	75	57%
	131	100%



## **MEMBERSHIP ANALYSIS REPORT FOR FOX VALLEY**

ADMINISTRATOR OR OTHER		
Curr/Reading	12	10%
Principal	1	1%
Superintendent	10	8%
Librarian	3	2%
Spec Ed	36	30%
Gift/Talent	1	1%
Title I/Remedial	5	4%
Read Specialist	36	30%
Retired	5	4%
Other	12	10%
	121	100%

PROFESSIONA	L AREAS OF	INTEREST
Administration	7	5%
Adult Literacy	10	8%
Affective Reading	31	24%
Assessment	37	28%
Children's Lit	61	47%
Comprehension	61	47%
Content Area	31	24%
Family Literacy	30	23%
Holistic Reading	12	9%
Multilingual	23	18%
Newspaper in Ed	8	6%
Parents & Read	19	15%
Read for Gifted	10	8%
Research	23	18%
Study Skills	11	8%
Teacher Ed	37	28%
Technology	28	21%
Title I	0	0%
Young Adult Lit	28	21%
YA Writing	20	15%

